### 1 SECTION

- 2 **V**
- 3
- 4

5

6

7

8

9

# and Transparency Market Monitoring Publication Process

Version 5.1



# EASEE-gas/Edig@s Workgroup Document version: 3

#### 10 COPYRIGHT & LIABILITY

11 The Edig@s Workgroup disclaims and excludes, and any user of the Edig@s Workgroup Implementation Guidelines acknowledges and agrees to the Edig@s Workgroup disclaimer of, any and all warranties, 12 conditions or representations, express or implied, oral or written, with respect to the guidelines or any 13 part thereof, including any and all implied warranties or conditions of title, non-infringement, 14 15 merchantability, or fitness or suitability for any particular purpose (whether or not the Edig@s Workgroup knows, has reason to know, has been advised, or is otherwise in fact aware of any such purpose), 16 whether alleged to arise by law, by reason of custom or usage in the trade, or by course of dealing. Each 17 user of the guidelines also agrees that under no circumstances will the Edig@s Workgroup be liable for 18 any special, incidental, exemplary, punitive or consequential damages arising out of any use of, or errors 19 20 or omissions in, the guidelines.

21	TABLE	OF CONTENTS	
22	1 REFER	ENCES	5
23	2 TRANS	PARENCY PUBLICATION	5
24	2.1 Ge	NERAL OVERVIEW	5
25	2.1.1	Aggregate nomination information for publication	5
26	2.1.2	Provide current and available storage levels	5
27	2.1.3	Assemble Storage information for publication	6
28	2.2 Fu	INCTIONAL DEFINITION	6
29	2.3 G/	AS REQUIRMENTS DECLARATION WORKFLOW	7
30	2.4 Co	DNTEXTUAL MODEL FOR THE TRANSPARENCY PUBLICATION DOCUMENT (TRANSPB)	8
31	2.4.1	Information model structure	9
32	2.5 IN	FORMATION MODEL DESCRIPTION	10
33	2.5.1	Rules governing the Transparency Publication Document Class	10
34	2.5.2	Rules governing the Connection Point class	14
35	2.5.3	Rules governing the Resource Object Class	14
36	2.5.4	Rules governing the TimeSeries Class	16
37	2.5.5	Rules governing the Period Class	
38	3 MARK	ET MONITORING	19
39	3.1 Gi	NERAL OVERVIEW	19
40		IE MARKET MONITORING BUSINESS PROCESS SEQUENCE	
41		IE MARKET MONITORING BUSINESS PROCESS WORKFLOW	
42		INTEXTUAL MODEL FOR THE CONTRACT MARKET MONITORING DOCUMENT	
43	3.4.1	Information model structure	
44	3.4.2	Information model description	
45	3.4.3	Rules governing the ContractMarketMonitoring_Document class	
46	3.4.4	Rules governing the Transaction class	
47	3.4.5	Rules governing the Account class	
48	3.4.6	Rules governing the ConnectionPoint class	
49	3.4.7	Rules governing the Period class	
50	3.5 Co	DNTEXTUAL MODEL FOR THE NOMINATION ASSIGNMENT DOCUMENT	
51	3.5.1	Information model structure	
52	3.5.2	Information model description	
53	3.5.3	Rules governing the Nomination Assignment Document Class	40
54	3.5.4	Rules governing the BalanceResponsible_MarketParticipant class	44
55	3.5.5	Rules governing the Account class	45
56	3.5.6	Rules governing the ConnectionPoint class	46
57	3.5.7	Rules governing the Gas Direction class	47
58	3.5.8	Rules governing the Contract Reference class	47
59	3.5.9	Rules governing THE Aassignment_TimeSeries CLASS	
60	3.5.10	Rules governing the Period class	
61	3.6 Co	DNTEXTUAL MODEL FOR THE CAPACITY AND NOMINATION MONITORING DOCUMENT	50
62	3.6.1	Information model structure	51
63	3.6.2	Information model description	52
64	3.6.3	Rules governing the Capacity And Nomination Monitoring Document class	52
65	3.6.4	Rules governing the Connection Point class	55
66	3.6.5		
67	3.6.6	Rules governing the Account class	
68	3.6.7		
69	3.6.8	Rules governing the Period class	
70	4 DOCU	MENT CHANGE LOG	

72	LIST OF FIGURES	
73	FIGURE 1: TRANSPARENCY PUBLICATION USE CASE	
74	FIGURE 2: INFORMATION FLOW SEQUENCE	6
75	FIGURE 3: TRANSPARENCY WORKFLOW	7
76	FIGURE 4: TRANSPARENCY PUBLICATION DOCUMENT CONTEXTUAL MODEL	
77	FIGURE 5: TRANSPARENCY PUBLICATION DOCUMENT ASSEMBLY MODEL	
78	FIGURE 6: GENERAL USE CASE OVERVIEW	
79	FIGURE 7: THE BUSINESS PROCESS SEQUENCE DIAGRAM	20
80	FIGURE 8: MARKET MONITORING WORKFLOW	
81	FIGURE 9: CONTRACTUAL MARKET MONITORING DOCUMENT CONTEXTUAL MODEL	
82	FIGURE 10: CONTRACT MARKET MONITORING DOCUMENT ASSEMBLY MODEL	
83	FIGURE 11: NOMINATION ASSIGNMENT DOCUMENT CONTEXTUAL MODEL	
84	FIGURE 12: NOMINATION ASSIGNMENT DOCUMENT ASSEMBLY MODEL	
85	FIGURE 13: CAPACITY AND NOMINATION MONITORING DOCUMENT CONTEXTUAL MODEL	50
86	FIGURE 14: CAPACITY AND NOMINATION MONITORING DOCUMENT ASSEMBLY MODEL	51

87

#### 88 1 REFERENCES

- The content of the electronic documents defined in this implementation guide are based on the definition of terms and codes as agreed by the Edig@s Workgroup.
- 91 For the definition of the roles outlined in figure 1 refer to the Edig@s RoleType codelist.

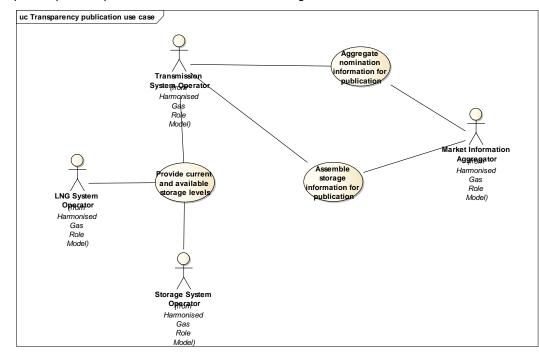
92 It is strongly recommended to read the Introduction to the Edig@s MIG before implementing 93 this process since it contains a number of general rules that are applicable for all the Edig@s

94 messages.

### 95 2 TRANSPARENCY PUBLICATION

### 96 2.1 GENERAL OVERVIEW

97 This document provides the definition of the Edig@s Transparency and Market Monitoring Publication Document to be used in Electronic Data Interchange (EDI) between Transmission, LNG and Storage 98 System Operators and the Transparency platform for the transmission of the supply and demand 99 information, based on nominations, forecasts and realised flows in and out of the system as well as the 100 101 gas contained in LNG and storage facilities in addition to available storage that is required for publication in order to ensure market transparency under Regulation (EC) 715/2009 ('Regulation 715'). The 102 document id divided into two parts, the first addressing transparency publication and a second part 103 104 addressing market monitoring (Chapter 6).



105 The transparency activity is outlined in the use case in figure 1.

106 107

FIGURE 1: TRANSPARENCY PUBLICATION USE CASE

108 The Transparency Publication Document enables System Operators to send the information that is 109 required for publication in order to ensure transparency on the marketplace.

Each Transmission System Operator, LNG Operator and Storage System Operator aggregates the necessary information together on a daily basis for transmission to the Market Information Aggregator who is responsible for its publication.

#### 113 2.1.1 AGGREGATE NOMINATION INFORMATION FOR PUBLICATION

114 Once the nominations have been successfully matched for the day ahead, the Transmission System 115 Operator aggregates the detailed information by connection point and eventually area and provides this 116 information to the Market Information Aggregator for publication on the Transparency Platform.

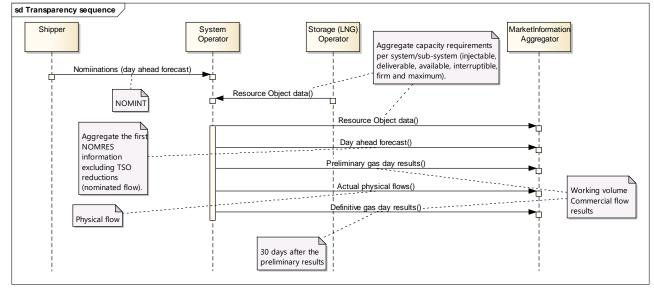
#### 117 2.1.2 PROVIDE CURRENT AND AVAILABLE STORAGE LEVELS

118 In the same timeframe the Storage and LNG System Operators identify the current storage levels and the 119 storage that remains available and provides this information to the Transmission System Operator.

#### 120 2.1.3 ASSEMBLE STORAGE INFORMATION FOR PUBLICATION

121 The Transmission System Operator assembles the storage information provided by the Storage Operator 122 together by storage system and eventually by sub system (e.g. balancing area) and provides the 123 assembled information to the Market Information Aggregator for publication.

### 124 2.2 FUNCTIONAL DEFINITION



125

#### 126

129

130

131

132 133

134

135

136

#### FIGURE 2: INFORMATION FLOW SEQUENCE

- 127 1. The Shippers provide the Transmission System Operator with their nomination schedules for 128 the day ahead. Similar information is provided to the Storage and LNG System Operators.
  - 2. The Storage and LNG system Operators determine the capacity of the systems for the day ahead as well as the capacity that remains available. This detailed information is then provided to the Transmission System Operator.
  - 3-4. The Transmission System Operator aggregates the nomination information together and assembles the LNG and storage information. The resulting information is then provided to the Market Information Aggregator.
  - 5-7. The results of the day are determined by the Transmission System Operator and they are provided to the Market Information Aggregator.

#### act Transparency workflow Transmission System Operator Storage System Operator LNG Operator Market Information Aggregator Aggregate nomination information Aggregate nomination Aggregate nomination information informatio 18h00 UTC+1 Determine capacity Determine capacity equirements for da Transmit ex ante supply and demand information Receive and publish ex ante supply and demand information ansmit cap informatio ransmit capacity information Wait for resource object dat emble capacity information ransmit storage and LNG data Receive and publish storage and LNG dat 48 hours after the end of the gas day Wait for end of day results Transmit ex post results Receive and publish ex Assemble ex post preliminary results post preliminary results Transmit Receive and publish physical flows ohysical results 30 days after the end of the gas day Finalise ex post results Receive and publish finance ex post results ٢

### 137 2.3 GAS REQUIRMENTS DECLARATION WORKFLOW

#### 138

#### 139

#### FIGURE 3: TRANSPARENCY WORKFLOW

140 The daily requirement for the publication of data on the Transparency Platform requires all the System 141 Operators (Transmission, Storage and LNG) to aggregate their nomination information to the level 142 required by the publication standard.

143 The Transmission System Operator sends the ex-ante supply and demand nomination information to the 144 Market Information Aggregator for publication. This is required on a daily basis at 18h00 UTC+1.

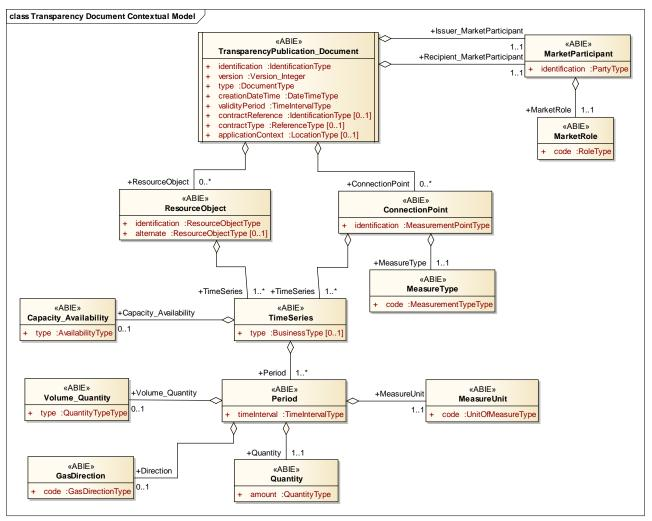
145 The Storage and LNG System Operators send the capacity requirements per defined resource object 146 (interconnection point, system or sub system) to the Transmission System Operator for assemblage and 147 transmission to the Market Information Aggregator for publication.

148 At the end of the gas day the Transmission System Operator provides the ex-post supply and demand 149 information to the Market Information Aggregator for publication. This is required 48 hours after the end 150 of the gas day.

151 When the actual physical flow information becomes available the Transmission System Operator 152 assemblies it together and transmits it to the Market Information Aggregator for publication.

153 30 days after the end of the gas day the Transmission System Operator transmits the final ex-post 154 supply and demand information to the Market Information Aggregator for publication.

## 155 2.4 CONTEXTUAL MODEL FOR THE TRANSPARENCY PUBLICATION DOCUMENT 156 (TRANSPB)

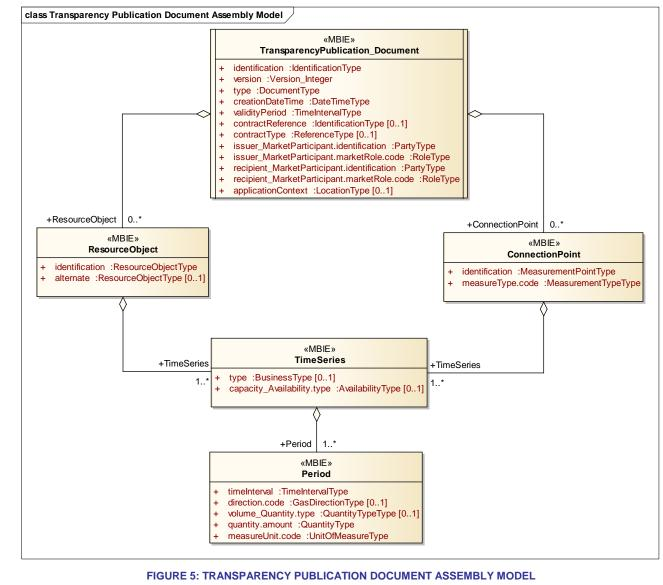


157

158 FIGURE 4: TRANSPARENCY PUBLICATION DOCUMENT CONTEXTUAL MODEL



160 161



#### 2.5 INFORMATION MODEL DESCRIPTION 162

#### 2.5.1 RULES GOVERNING THE TRANSPARENCY PUBLICATION DOCUMENT CLASS 163

#### 164 A document is uniquely identified by:

- The Identification of the document 165
  - The issuer Identification
- The identification of the version. 167

#### 2.5.1.1 IDENTIFICATION 168

166

ACTION	DESCRIPTION
Definition of element	Identification of the document describing the Transparency
	Publication Document.
Description	A Transparency Publication Document must have an identification assigned by the issuer of the document to be sent to a recipient. The issuer must guarantee that this identification is unique over time.
Size	The identification of a Transparency Publication Document may not exceed 35 alphanumeric characters.
Applicability	This information is mandatory.
Dependence requirements	None

#### 169 2.5.1.2VERSION

ACTION	DESCRIPTION
Definition of element	Version of the document being sent.
Description	The document version is used to identify a given version of a Transparency Publication Document.
	The first version number for a given document identification shall normally be 1.
	The document version number must be incremented for each retransmission of a document that contains changes to the previous version.
	The receiving system shall only accept a document with a version number which is greater than the previous version number of the same document.
Size	A version number may not exceed 3 numeric characters.
Applicability	This information is mandatory.
Dependence requirements	None.

#### 170 2.5.1.3 TYPE

ACTION	DESCRIPTION
Definition of element	The type of the document being sent.
Description	This identifies the type of the Transparency Publication Document that is being sent. The following types of Transparency Publication Document are currently permitted: AL3 = Day ahead forecast AL4 = Preliminary gas day results AL5 = Definitive gas day results AL6 = Actual Physical flows AL7 = Resource object data (Reference Edig@s DocumentType code list).
Size	A type may not exceed 3 alphanumeric characters.
Applicability	This information is mandatory.
Dependence requirements	None.

#### 171 2.5.1.4 CREATIONDATETIME

ACTION	DESCRIPTION
Definition of element	Date and time of the creation of the document.
Description	The date and time that the document was prepared for transmission by the application of the issuer.
Size	Refer to section 1.2 of the Edig@s General Guidelines for information on the attribute structure.
Applicability	This information is mandatory.
Dependence requirements	None.

#### 172 2.5.1.5 VALIDITYPERIOD

ACTION	DESCRIPTION
Definition of element	The start and end date and time of the period of validity covered in the document.
Description	This information provides the start and end date and time of the period of validity of the document. This covers the whole period covered in the document
Size	Refer to section 1.2 of the Edig@s General Guidelines for information on the attribute structure.
Applicability	This information is mandatory.
Dependence requirements	None

## Image: Dependence requirementsNone.1732.5.1.6 CONTRACTREFERENCE

ACTION	DESCRIPTION
Definition of element	Reference to a contract covering the Transparency Publication Document.
Description	The contract reference provides the contract identification relevant to the whole document.
Size	The contract reference may not exceed 35 alphanumeric characters.
Applicability	This information is dependent.
Dependence requirements	The information is used depending on local market rules.

#### 174 2.5.1.7 CONTRACTTYPE

ACTION	DESCRIPTION
Definition of element	Identification of the type of contract covering the document.
Description	The contract type identifies the nature of the contract defined in the document.
	Refer to the Edigas ReferenceType codelist for the list of valid codes.
Size	The maximum length of the contract type is 3 alphanumeric characters.
Applicability	This information is dependent.
Dependence requirements	This information is used depending on local market rules.

175

#### 2.5.1.8 ISSUER\_MARKETPARTICIPANT.IDENTIFICATION – CODINGSCHEME

ACTION	DESCRIPTION
Definition of element	Identification of the party who has issued the document.
Description	The issuer of the document is identified by a unique coded identification. This code identifies the party that is the "owner" of the information being transmitted in the document. The codification scheme used for the coded identification is indicated by the coding scheme attribute and shall indicate the code "305" for an EIC party code.
Size	The maximum length of an issuer's identification is 16 alphanumeric characters. The maximum length of the coding scheme code is 3 alphanumeric characters.
Applicability	Both the identification and the coding scheme are mandatory.
Dependence requirements	None.

#### 176 2.5.1.9 ISSUER\_MARKETPARTICIPANT.MARKETROLE.CODE

ACTION	DESCRIPTION
Definition of element	Identification of the role that the party who has issued the document is playing.
Description	The role being played by the issuer of the document for this transmission. In the case of the transmission of a Transparency Publication Document the following roles is permitted: ZSO = System Operator. (Reference Edig@s RoleType code list).
Size	The maximum length of this information is 3 alphanumeric characters.
Applicability	This information is mandatory.
Dependence requirements	None.

#### 177 2.5.1.10 RECIPIENT\_MARKETPARTICIPANT.IDENTIFICATION – CODINGSCHEME

ACTION	DESCRIPTION
Definition of element	Identification of the party who is receiving the document.
Description	The recipient of the document is identified by a unique coded identification. The codification scheme used for the coded identification is indicated by the coding scheme attribute and shall indicate the
	code "305" for an EIC party code.
Size	The maximum length of a recipient's identification is 16 alphanumeric characters.
	The maximum length of the coding scheme code is 3 alphanumeric characters.
Applicability	Both the identification and the coding scheme are mandatory.
Dependence requirements	None.

### 178 2.5.1.11 RECIPIENT\_MARKETPARTICIPANT.MARKETROLE.CODE

ACTION	DESCRIPTION
Definition of element	Identification of the role that the party who receives the document is playing.
Description	The role being played by the recipient of the document for this transmission. In the case of the transmission of a Transparency Publication Document the following roles are permitted: ZSO = System Operator ZUA = Market Information Aggregator. (Reference Edig@s RoleType code list).
Size	The maximum length of this information is 3 alphanumeric characters.
Applicability	This information is mandatory.
Dependence requirements	None.

#### 179 2.5.1.12 APPLICATION CONTEXT – CODING SCHEME

ACTION	DESCRIPTION
Definition of element	The identification of a particular context that is significant to the recipient.
Description	The application context is used to identify a particular context (location, application, etc.) that is relevant to the recipient of the document.
	The codification scheme used for the coded identification is indicated by the coding scheme attribute and should indicate the code "305" if it is an EIC location code.
Size	The maximum length of an application context's identification is 16 alphanumeric characters.
	The maximum length of the coding scheme code is 3 alphanumeric characters.
Applicability	This information is dependent.
Dependence requirements	The information is only provided when there is bi laterial agreement between the parties.

#### 180 2.5.2 RULES GOVERNING THE CONNECTION POINT CLASS

181 The Connection Point class is provided to identify the connection points being reported in the document.

### 182 2.5.2.1 CONNECTION POINT – CODING SCHEME

ACTION	DESCRIPTION
Definition of element	The identification of a connection point.
Description	The identification of a connection point within a System Operator's system. The codification scheme used for the coded identification is indicated by the coding scheme attribute and should indicate the code "305" for an EIC measurement point code or the code "ZSO" for a System Operator code.
Size	The maximum length of the connection point identification is 16 alphanumeric characters. The maximum length of the coding scheme is 3 alphanumeric characters
Applicability	Both the connection point identification and the coding scheme are mandatory
Dependence requirements	None.

#### 183 2.5.2.2 MEASURETYPE.CODE

ACTION	DESCRIPTION
Definition of element	The type of connection point.
Description	The identification of the type of the connection point being reported. The codes permitted are as follows: Z25 = Transmission system interface Z26 = Market area interface Z27 = Storage system interface Z28 = Production facility interface Z29 = LNG interface Z30 = Distribution system interface (Reference Edig@s MeasurementTypeType code list).
Size	The maximum length of the Type is 3 alphanumeric characters
Applicability	The information is mandatory
Dependence requirements	None.

#### 184 2.5.3 RULES GOVERNING THE RESOURCE OBJECT CLASS

185 The Resource Object class is provided to identify the resource objects such as a storage system, a LNG 186 storage system or subsystems.

#### 187 **2.5.3.1 IDENTIFICATION**

ACTION	DESCRIPTION
Definition of element	The identification of the resource object being reported.
Description	The identification of a Resource object within the System Operator's system. The codification scheme used for the coded identification is indicated by the coding scheme attribute and shall indicate the code "305" for an EIC resource object code or the code "ZSO" for a System Operator code.
Size	The maximum length of the resource object identification is 16 alphanumeric . The maximum length of the coding scheme is 3 alphanumeric characters
Applicability	This information is mandatory.
Dependence requirements	None

#### 188 2.5.3.2 ALTERNATE - IDENTIFICATION

#### ACTION

#### DESCRIPTION

Definition of element	The identification of the resource object system that the resource object in question belongs.
Description	The identification of the Resource Object System to which the resource object in the object Identification belongs. The codification scheme used for the coded identification is indicated by the coding scheme attribute and shall indicate the code "305" for an EIC resource object code or the code "ZSO" for a System Operator code.
Size	The maximum length of the Parent identification is 16 alphanumeric characters. The maximum length of the coding scheme is 3 alphanumeric characters
Applicability	This information is dependent.
Dependence	In the case where the resource object being reported is a sub
requirements	system, the parent identification is mandatory in order to identify the system to which the resource object belongs.

#### 189 2.5.4 RULES GOVERNING THE TIMESERIES CLASS

190 There shall be one to many time series for a connection point or respurce object. However both 191 dependencies are mutually exclusive.

#### 192 **2.5.4.1 TYPE**

ACTION	DESCRIPTION
Definition of element	The identification of the type of product.
Description	The type of product that is being auctioned. The following codes are permitted:
	ZFA = Physical flow
	Z02 = Nominated flow
	Z12 = Commercial flow results
	ZEY = Initial nominated results
	Z15 = Interrupted capacity.
	(Reference Edig@s BusinessType code list).
Size	The maximum length of the CapacityCode is 3 alphanumeric characters.
Applicability	This information is dependent.
Dependence requirements	
	availability type and is only permitted with nomination and
	allocation information (ANJ) or physical flow information (ANK).

#### 193 2.5.4.2 CAPACITY\_AVAILABILITY.TYPE

ACTION	DESCRIPTION
Definition of element	The identification of the type of capacity.
Description	The type of capacity that is being reported.
	The following codes are permitted:
	Z01 = Working volume
	Z02 = Injectability capacity
	Z03 = Deliverability capacity
	Z04 = Available total capacity
	ZFA = Available interruptible capacity
	ZFB = Available firm capacity
	ZEW = Published technical capacity
	Z05 = Booked Interruptible capacity
	Z06 = Booked Firm capacity
	Z13 = Current storage quantity.
	(Reference Edig@s AvailabilityType code list).
Size	The maximum length of the CapacityCode is 3 alphanumeric
	characters.
Applicability	This information is dependent.
Dependence requirements	The capacity availability information is mutually exclusive with
	the type information and is only permitted with capacity
	allocation information (ANI).

### 194 2.5.5 RULES GOVERNING THE PERIOD CLASS

- 195 The Period class may be present at three levels within the document.
- A Period class is present at the header level to identify Transmission System Operator Supply (output)and Demand (input) forecasts.
- 198 A Period class is present at the Category level to identify the various capacities of the storage or LNG
- 199 systems for Resource Objects or to identify the detailed time interval information for connection points

#### 200 2.5.5.1 TIMEINTERVAL

ACTION	DESCRIPTION
Definition of element	The start and end date and time of the time interval of the period in question.
Description	This information provides the start and end date and time of the duration of the period for which the Transparency Publication information applies.
Size	Refer to section 1.2 of the Edig@s General Guidelines for information on the attribute structure.
Applicability	This information is mandatory.
Dependence requirements	None.

#### 201 **2.5.5.2 DIRECTION.CODE**

DESCRIPTION
Identifies how the energy flow has to be seen from the
perspective of the System Operator's area.
This identifies the direction is as follows:
Permitted codes are:
Z02 = Input
Z03 = Output
(Reference Edig@s GasDirectionType code list).
The maximum length of this information is 3 alphanumeric
characters.
This information is dependent.
If the reference is being made to a connection point then this
attribute must be used and the volume attribute must not.

### 202 2.5.5.3 VOLUME\_QUANTITY.TYPE

ACTION	DESCRIPTION
Definition of element	Identifies for volume information the nature of the volume being reported
Description	This identifies the Volume is as follows: Permitted code is: ZLA = Volume at normal conditions (Reference Edig@s QuantityTypeType code list).
Size	The maximum length of this information is 3 alphanumeric characters.
Applicability	This information is Dependent.
Dependence requirements	If the reference is being made to a resource object then this attribute must be used and the direction attribute must not.

#### 203 2.5.5.4 QUANTITY.AMOUNT

ACTION	DESCRIPTION
Definition of element	The quantity being reported for the period.
Description	This information defines the quantity that is being reported for the period in question. The decimal mark that separates the digits forming the integral part of a number from those forming the fractional part. (ISO 6093) shall always be a period ("."). All quantities are non-signed values.
Size	The maximum length of this information is 17 numeric characters (decimal mark, if used, included). All leading zeros are to be suppressed. The number of decimal places identifying the fractional part of the quantity depends on local market rules.
Applicability	This information is mandatory
Dependence requirements	None

#### 204 2.5.5.5 MEASUREUNIT.CODE

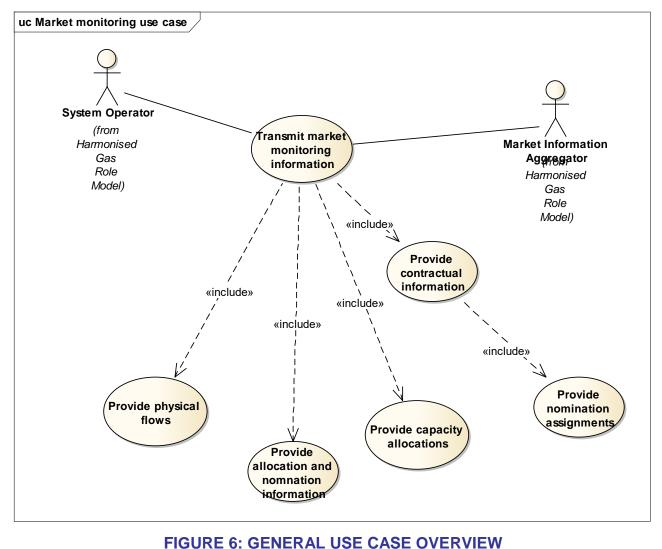
ACTION	DESCRIPTION
Definition of element	The unit of measure which is applied to all the quantities in the Period class of the document.
Description	The unit of measurement used for all the quantities expressed within a Period class. The following is the code recommended for use: KWH = Kilowatt hour KW1 = Kilowatt-hour per hour (kWh/h) KW2 = Kilowatt hour per day (kWh/d) MTQ = Cubic meter GWH = Gigawatt hour (Reference Edig@s UnitOfMeasureType code list).
Size	The maximum length of this information is 3 alphanumeric characters.
Applicability	This information is mandatory.
Dependence requirements	None.

### 205 3 MARKET MONITORING

### 206 3.1 GENERAL OVERVIEW

207

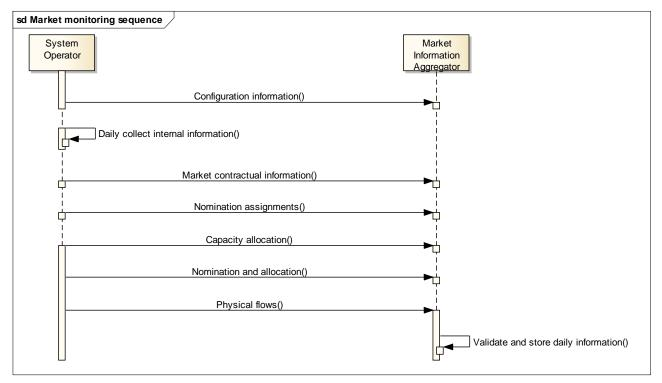
208



209 The Market Monitoring process is a reporting process on gas market activity within a given area. It is 210 broken down into 4 basic use cases:

- Provide contractual information. This use case caters for the transmission by the System
  Operator to the designated Market Information Aggregator of basic contractual information
  related to the market. A subset of this relates more specifically to the provision of nomination
  assignments.
- Provide capacity allocations. This use case enables a System Operator to provide to a designated
  Market Information Aggregator all the information that is related to capacity allocations.
- Provide nomination and allocation information. This use case caters for the provision of all validated nomination and allocation information for a given gas period.
- Provide physical flows. The last use case caters for transmission of all gas physical flows that
  have occurred during a given gas period.

### 221 3.2 THE MARKET MONITORING BUSINESS PROCESS SEQUENCE



### 222 223

### FIGURE 7: THE BUSINESS PROCESS SEQUENCE DIAGRAM

The sequence dizgram identified in figure 7 provides an overview of the logical sequence that information is reported by a System Operator to a designated Market Information Aggregator. Repetitions of a given sequence within the diagram may occur at any time.

The initialising information flow concerns the transmission of configuration information to the designated Market Information Aggregator to enable the initialisation or maintenance of basic static data that is required in order to ensure the coherence of the receiving system. It is currently outside the scope of this implementation guide and is merely provided to indicate a requirement for basic configuration information as well as being a place holder for future developments.

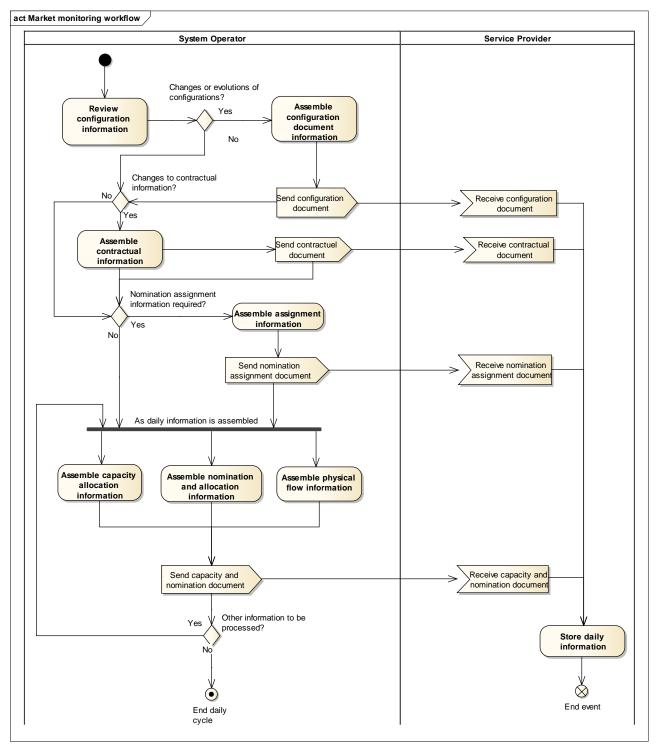
232 On a daily basis all required information is collected from various sources by the System Operator.

233 When the information collection is completed the System Operator transmits to the designated Market 234 Information Aggregator the information that has been duly validated.

235 Three basic electronic documents have been designed to provide all the necessary information:

- 2361. The Contractual Market Monitoring Document that enables the transmission of all required237contractual information to the Market Information Aggregator.
- 2. The Nomination Assignment Document that enables the transmission of all market nominationinformation to the Market Information Aggregator.
- The Capacity and Nomination Monitoring Document that enables the transmission of capacity allocations, final nomination and allocation information and at the end of each period the physical flow information.

### 243 3.3 THE MARKET MONITORING BUSINESS PROCESS WORKFLOW



244

#### 245

### FIGURE 8: MARKET MONITORING WORKFLOW

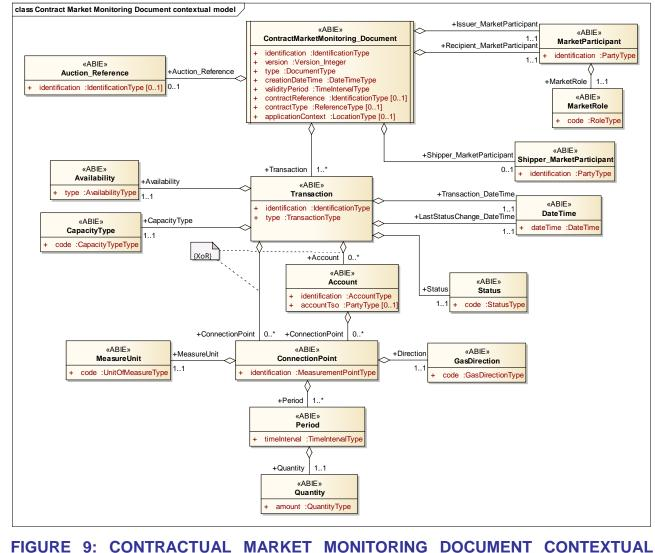
The workflow of the provision of market monitoring information is decomposed into two distinct phases. The first phase basically covers the the provision of configuration information, market contractual information and nomination assignments. This information is provided at a rhythm that is not strictly related to a systematic daily process. For example the nomination assignments could be for weekly, monthly or yearly nominations.

The second phase covers the systematic daily process which is basically the provision of capacity allocation, nomination and allocations and physical flows.

Every step requires the transmission of the information to the Market Information Aggregator who in turn acknowledges each transmission. The acknowledgement may be positive, indicating that the information appears to be coherent and that there is no unprocessable information, or it may be negative, indicating that the information provided cannot be correctly provessed by the receiving system. In the case of negative acknowledgements the complete electronic document is retransmitted. The Edigas Acknowledgement Document is used for this process.

259

#### 260 3.4 CONTEXTUAL MODEL FOR THE CONTRACT MARKET MONITORING DOCUMENT 261

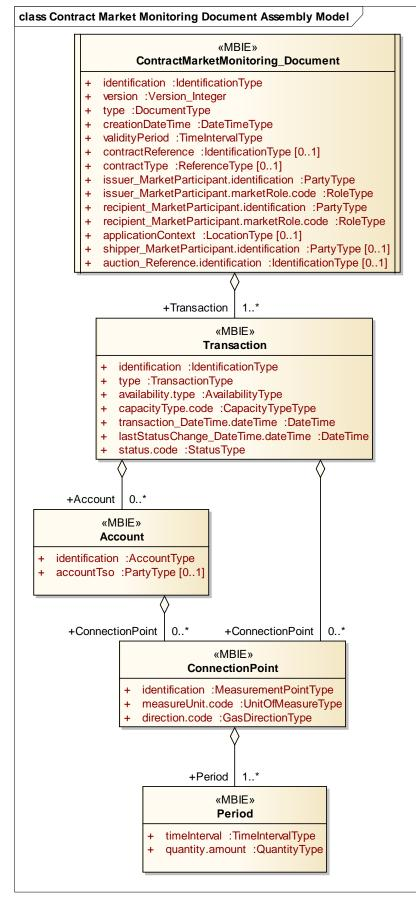


263

MODEL 264

262

#### 265 3.4.1 INFORMATION MODEL STRUCTURE



266

267 FIGURE 10: CONTRACT MARKET MONITORING DOCUMENT ASSEMBLY MODEL

Edig@s Message Implementation Guidelines

#### 3.4.2 **INFORMATION MODEL DESCRIPTION** 268

269 A Contract Market Monitoring Document is used to provide contractual market information.

#### 3.4.3 RULES GOVERNING THE CONTRACTMARKETMONITORING\_DOCUMENT CLASS 270

- 271 A document is uniquely identified by:
- The identification of the document 272 •
- 273 The issuer identification • 274
  - The identification of the version. •

275 The attribute "release" that is in the schema header shall indicate the release of the XML schema. This value only changes when there is an effective change to the XML schema content. The "release" attribute 276 shall always be "3" for this version of the document. (Note: the "release" attribute has been integrated 277 278 into the namespace URL of the document and consequently is deprecated.)

#### 279 3.4.3.1 IDENTIFICATION

ACTION	DESCRIPTION
Definition of element	Identification of the document describing the Contract Market Monitoring Document.
Description	A Contract Market Monitoring Document must have a unique identification assigned by the issuer of the document to be sent to a recipient for a given validity period.
	The Issuer must guarantee that this identification is unique over time.
Size	The identification of a Contract Market Monitoring Document may not exceed 35 alphanumeric characters.
Applicability	This information is mandatory.
Dependence requirements	None.

#### 280 3.4.3.2VERSION

ACTION	DESCRIPTION
Definition of element	Version of the document being sent.
Description	The document version is used to identify a given version of a Contract Market Monitoring Document.
	The first version number for a given document identification shall normally be 1.
	The document version number must be incremented for each retransmission of a document that contains changes to the previous version.
	The receiving system shall only accept a document with a version number which is greater than the previous version number of the same document.
Size	A version number may not exceed 3 numeric characters.
Applicability	This information is mandatory.
Dependence requirements	None.

#### 281 3.4.3.3TYPE

ACTION	DESCRIPTION
Definition of element	The type of the document being sent.
Description	This identifies the type of Contract Market Monitoring Document that is being sent.
	The following type is permitted:
	ANG = Contract Market Monitoring Document.
	(Reference Edig@s DocumentType code list)
Size	A type may not exceed 3 alphanumeric characters.
Applicability	This information is mandatory.
Dependence requirements	None.

### 282 3.4.3.4CREATIONDATETIME

ACTION	DESCRIPTION
Definition of element	Date and time of the creation of the document.
Description	The date and time that the document was prepared for transmission by the application of the issuer.
Size	Refer to section 1.2 of the Edig@s General Guidelines for information on the attribute structure.
Applicability	This information is mandatory.
Dependence requirements	None.

#### 283 3.4.3.5VALIDITYPERIOD

ACTION	DESCRIPTION
Definition of element	The start and end date and time of the period of validity covered in the document.
Description	This information provides the start and end date and time of the period of validity all the auctions in the document.
Size	Refer to section 1.2 of the Edig@s General Guidelines for information on the attribute structure.
Applicability	This information is mandatory.
Dependence requirements	None.

#### 284 3.4.3.6CONTRACTREFERENCE

ACTION	DESCRIPTION
Definition of element	The identification of the contract reference covering the contract.
Description	The contract reference provides the contractual identification relevant for the whole document.
Size	The contract reference may not exceed 35 alphanumeric characters.
Applicability	This information is dependent.
Dependence requirements	The use of this attribute is dependent on local market rules.
	This information is not used in the case of REMIT transmissions.

#### 285 3.4.3.7CONTRACTTYPE

ACTION	DESCRIPTION
Definition of element	Identification of the type of contract covering the document.
Description	The contract type identifies the nature of the contract specified in the contract reference.
	Refer to the Edig@s code list for the list of valid codes
	(Reference Edig@s ReferenceType code list)
Size	The maximum length of the contract type is 3 alphanumeric characters.
Applicability	This information is dependent.
Dependence requirements	The use of this attribute may only be used if there is a contract reference.
	This information is not used in the case of REMIT transmissions.

#### 286 3.4.3.8ISSUER\_MARKETPARTICIPANT.IDENTIFICATION - CODINGSCHEME

ACTION	DESCRIPTION
Definition of element	Identification of the party who has issued the document.
Description	The Issuer of the document is identified by a unique coded identification. This code identifies the party that is the "owner" of the information being transmitted in the document.
	The codification scheme used for the coded identification is indicated by the coding scheme attribute and shall indicate the code "305" for an EIC party code.
Size	The maximum length of an Issuer's identification is 16 alphanumeric characters. The maximum length of the coding scheme code is 3
	alphanumeric characters.
Applicability	Both the identification and the coding scheme are mandatory.
Dependence requirements	None.

#### 287 3.4.3.9ISSUER\_MARKETPARTICIPANT.MARKETROLE.CODE

ACTION	DESCRIPTION
Definition of element	Identification of the role that the party who has issued the document is playing.
Description	The role being played by the Issuer of the document for this transmission.
	The following roles are permitted for this document:
	ZUA = Market Information Aggregator
	ZSO = System Operator (not used in the case of REMIT).
	(Reference Edig@s RoleType code list)
Size	The maximum length of this information is 3 alphanumeric characters.
Applicability	This information is mandatory.
Dependence requirements	None.

#### 288 3.4.3.10 RECIPIENT\_MARKETPARTICIPANT.IDENTIFICATION – CODINGSCHEME

ACTION	DESCRIPTION
Definition of element	Identification of the party who is receiving the document.
Description	The recipient of the document is identified by a unique coded identification.
	The codification scheme used for the coded identification is indicated by the coding scheme attribute and shall indicate the code "305" for an EIC party code.
Size	The maximum length of a recipient's identification is 16 alphanumeric characters.
	The maximum length of the coding scheme code is 3 alphanumeric characters.
Applicability	Both the identification and the coding scheme are mandatory.
Dependence requirements	None.

#### 289 3.4.3.11 RECIPIENT\_MARKETPARTICIPANT.MARKETROLE.CODE

ACTION	DESCRIPTION
Definition of element	Identification of the role that the party who receives the document is playing.
Description	The role being played by the recipient of the document for this transmission.
	The following roles are permitted for this document:
	ZUA = Market Information Aggregator
	(Reference Edig@s RoleType code list)
Size	The maximum length of this information is 3 alphanumeric characters.
Applicability	This information is mandatory.
Dependence requirements	None.

#### 290 3.4.3.12 APPLICATIONCONTEXT – CODINGSCHEME

ACTION	DESCRIPTION	
Definition of element	The identification of a particular context that is significant to the recipient.	
Description	The application context is used to identify a particular context (a location identification, an application identification, etc.) that is relevant to the recipient of the document.	
	The codification scheme used for the coded identification is indicated by the coding scheme attribute and shall indicate the code "305" for an EIC location code.	
Size	The maximum length of an application context's identification is 16 alphanumeric characters.	
	The maximum length of the coding scheme code is 3 alphanumeric characters.	
Applicability	This information is dependent.	
Dependence requirements	The information is only provided when there is bi lateral agreement between the parties.	
	This information is not used in the case of REMIT transmissions.	

### 291 3.4.3.13 SHIPPER\_MARKETPARTICIPANT.IDENTIFICATION – CODINGSCHEME

ACTION	DESCRIPTION
Definition of element	Identification of the party who is the subject of the contract.
Description	The Shipper concerned by the contract is identified by a unique coded identification.
	The codification scheme used for the coded identification is indicated by the coding scheme attribute and shall indicate the code "305" for an EIC party code.
Size	The maximum length of a Shipper's identification is 16 alphanumeric characters.
	The maximum length of the coding scheme code is 3 alphanumeric characters.
Applicability	Both the identification and the coding scheme are dependent.
Dependence requirements	This is only used when a document refers to a specific Shipper.
	This is not used in the case of a REMIT Transmission.

### 292 3.4.3.14 AUCTION\_REFERENCE.IDENTIFICATION

ACTION	DESCRIPTION
Definition of element	The identification of an auction.
Description	The auction reference provides the identification of an auction.
Size	The auction reference may not exceed 35 alphanumeric characters.
Applicability	This information is dependent.
Dependence requirements	This is only used if the document refers to a single auction.
	This is not used in the case of a REMIT Transmission.

#### 293 3.4.4 RULES GOVERNING THE TRANSACTION CLASS

- 294 The Transaction class provides all the information related to a specific transaction.
- 295 The transaction type attribute identifies the nature of the capacity being addressed.
- The availability attribute identifies the conditions of availability (available firm or booked; interruptible 296 firm or booked, etc). 297
- 298 The capacity Type attribute identifies whether or not the capacity is bundled or unbundled.

Edig@s Message Implementation Guidelines

### - Transparency and Market Monitoring process

#### 299

300	Consequently	y the following	denendency	/ table is valid t	n satistv	y the REMIT requirements:	
500	consequence	y the following	acpenaene		Julia	y the KENII requirements.	

	Available firm capacity	Contracted firm capacity	Available interruptible capacity	Contracted interruptible capacity	Planned interruptions to firm capacity	Unplanned interruptions to firm capacity	Planned interruption of interruptible capacity	Actual interruption of interruptible capacity
type	ZSE Primary capacity	ZSF Primary capacity booked	ZSE Primary capacity	ZSF Primary capacity booked	SZT Planned capacity interruption	ZSU Unplanned capacity interruption	ZST Planned capacity interruption	ZSU Unplanned capacity interruption
Availability	ZFB Available firm capacity ZEW published technical capacity	Z06 Firm (booked)	ZFA Available interruptible capacity ZFD Available total interruptible capacity	Z05 Interruptible (booked)	ZFB Available firm capacity	ZFB Available firm capacity	ZFA Available interruptible capacity	ZFA Available interruptible capacity

### 301

### 302 **3.4.4.1 IDENTIFICATION**

ACTION	DESCRIPTION	
Definition of element	The identification of a transaction product.	
Description	This provides the identification of a given transaction.	
Size	The identification may not exceed 35 alphanumeric characters.	
Applicability	This information is mandatory.	
Dependence requirements	None.	

### 303 **3.4.4.2TYPE**

ACTION	DESCRIPTION
Definition of element	Identification of the type of transaction.
Description	The type identifies the nature of transaction.
	The permitted codes are:
	ZSE = Primary capacity
	ZSF = Primary capacity booking
	ZSG = Capacity return
	ZSH = Marketed capacity return
	ZSI = Given back capacity return
	ZSJ = Secondary purchase
	ZSK = Secondary sale
	ZSL = Secondary lease
	ZSM = Capacity reservation
	ZSN = Capacity revocation
	ZSO = Capacity revocation sold
	ZSP = Capacity conversion
	ZSQ = Capacity expansion
	ZSR = Other types of capacity increase
	ZSS = Other types of capacity decrease
	ZST = Planned capacity interruption
	ZSU = Unplanned capacity interruption
	ZSV = Actual capacity interruption
	(Reference Edig@s TransactionType code list)
Size	The maximum length of the contract type is 3 alphanumeric characters.
Applicability	This information is mandatory.
Dependence requirements	None.

### 304 3.4.4.3 AVAILABILITY.TYPE

ACTION	DESCRIPTION
Definition of element	Identification of the type of availability for a quantity.
Description	The availability type indicates if a quantity is firm or interruptible.
	The following types are permitted:
	Z04 = Available total firm capacity
	Z05 = Interruptible (booked)
	Z06 = Firm (booked)
	ZEQ = Freely allocable capacity (FZK)
	ZER = Capacity with capacity allocation restrictions and capacity usage restrictions (bFZK)
	ZES = Restricted-allocable capacity (BZK)
	ZET = Dynamically allocable capacity (DZK)
	ZEU = Temperature related and restricted capacity (TAK)
	ZEW = published technical capacity
	ZFA = Available interruptible capacity
	ZFB = Available firm capacity
	ZFD = Available total interruptible capacity
	(Reference Edig@s AvailabilityType code list)
	Other types of availability are possible depending on local market rules.
Size	The maximum length of the type is 3 alphanumeric characters.
Applicability	This information is mandatory.
Dependence requirements	None.

### 305 **3.4.4.4CAPACITYTYPE.CODE**

ACTION	DESCRIPTION
Definition of element	The identification of the type of bundling being offered.
Description	The type of bundling that is identified for the connection point.
	The following codes are permitted:
	ZEO = Bundled
	ZEP = Unbundled
	(Reference Edig@s CapacityTypeType code list)
Size	The maximum length of this information is 3 alphanumeric characters.
Applicability	This information is mandatory.
Dependence requirements	None.

#### 306 3.4.4.5TRANSACTION\_DATETIME.DATETIME

ACTION	DESCRIPTION
Definition of element	Date and time of the transaction.
Description	The date and time that the transaction had been made.
Size	Refer to section 1.2 of the Edig@s General Guidelines for information on the attribute structure.
Applicability	This information is mandatory.
Dependence requirements	None.

#### 307 3.4.4.6LASTSTATUSCHANGE\_DATETIME.DATETIME

ACTION	DESCRIPTION		
Definition of element	Date and time that the status of the transaction changed.		
Description	The date and time that the transaction status has changed.		
Size	Refer to section 1.2 of the Edig@s General Guidelines for information on the attribute structure.		
Applicability	This information is mandatory.		
Dependence requirements	None.		

### 308 3.4.4.7 STATUS.CODE

ACTION	DESCRIPTION
Definition of element	The status of the transaction.
Description	This information provides the status of the transaction.
	The following status values are permitted:
	05G = Definitive value
	58G = Validated
	62G = Active
	63G = Cancelled
	64G = Allocated
	66G = Changed
	(Reference Edig@s StatusType code list)
Size	The maximum length of this information is 3 alphanumeric characters.
Applicability	This information is mandatory.
Dependence requirements	None

### 309 3.4.5 RULES GOVERNING THE ACCOUNT CLASS

- 310 There may be zero to many accounts in a Market Monitoring Document.
- 311 Note: this information is not provided in the aggregated market information provided in the case of
- 312 REMIT.

### 313 3.4.5.1 IDENTIFICATION- CODINGSCHEME

ACTION	DESCRIPTION
Definition of element	The identification of a Shipper account that is defined by a transmitting System Operator.
Description	The identification of a Shipper account that is defined by a transmitting System Operator.
	The codification scheme used for the coded identification is indicated by the coding scheme attribute and shall indicate the code "ZSO" for a System Operator code.
Size	The maximum length of the identification is 35 alphanumeric characters.
	The maximum length of the coding scheme is 3 alphanumeric characters.
Applicability	Both the identification and the coding scheme are mandatory.
Dependence requirements	None.

#### 314 3.4.5.2 ACCOUNTTSO – CODINGSCHEME

ACTION	DESCRIPTION
Definition of element	Identification of the Transmission System Operator that assigned the account identification.
Description	The Transmission System Operator that assigned an account identification is identified by a unique coded identification.
	The codification scheme used for the coded identification is indicated by the coding scheme attribute and shall indicate the code "305" for an EIC party code.
Size	The maximum length of a System Operator's identification is 16 alphanumeric characters.
	The maximum length of the coding scheme code is 3 alphanumeric characters.
Applicability	Both the identification and the coding scheme are dependent.
Dependence requirements	This identification is only used when it is necessary to ensure complete unambiguity of an account identification.

### 315 3.4.6 RULES GOVERNING THE CONNECTIONPOINT CLASS

- A transaction may identify directly multiple connection points or a Shipper account that depends on the transaction. These two possibilities are however mutually exclusive.
- 318 Note: In the case of REMIT only connection point information is provided.

### 319 3.4.6.1 IDENTIFICATION – CODINGSCHEME

ACTION	DESCRIPTION
Definition of element	The identification of a connection point.
Description	The identification of a connection point within a System Operator's system.
	The codification scheme used for the coded identification is indicated by the coding scheme attribute and shall indicate the code "305" for an EIC measurement point code.
Size	The maximum length of the connection point identification is 35 alphanumeric characters.
	The maximum length of the coding scheme is 3 alphanumeric characters.
Applicability	Both the connection point identification and the coding scheme are mandatory.
Dependence requirements	None.

#### 320 3.4.6.2MEASUREUNIT.CODE

ACTION	DESCRIPTION
Definition of element	The unit of measure which is applied to all the quantities in the document.
Description	The unit of measurement used for all the quantities expressed within a time series.
	The following are the codes recommended for use:
	KW1 = Kilowatt-hour per hour (kWh/h)
	KW2 = Kilowatt-hour per day (kWh/d)
	KWH = Kilowatt hour (KWh)
	GWH= Gigawatt hour (GWh)
	HM1 = Million cubic meters per hour
	HM2 = Million cubic meters per day
	TQH = Thousand cubic meters per hour
	TQD = Thousand cubic meters per day
	MQ6 = Normal cubic meters per hour
	MQ7 = Normal cubic meters per day
	(Reference Edig@s UnitOfMeasure code list)
Size	The maximum length of this information is 3 alphanumeric characters.
Applicability	This information is mandatory.
Dependence requirements	None.

### 321 3.4.6.3 DIRECTION.CODE

ACTION	DESCRIPTION
Definition of element	Identifies how the energy flow has to be seen from the perspective of the System Operator's area.
Description	This identifies the direction of the energy flow.
	Permitted codes are:
	Z02 = Input
	Z03 = Output
	(Reference Edig@s GasDirectionType code list)
Size	The maximum length of this information is 3 alphanumeric characters.
Applicability	This information is mandatory.
Dependence requirements	None.

#### 322 3.4.7 RULES GOVERNING THE PERIOD CLASS

323 There may be one to many periods for a given connection point.

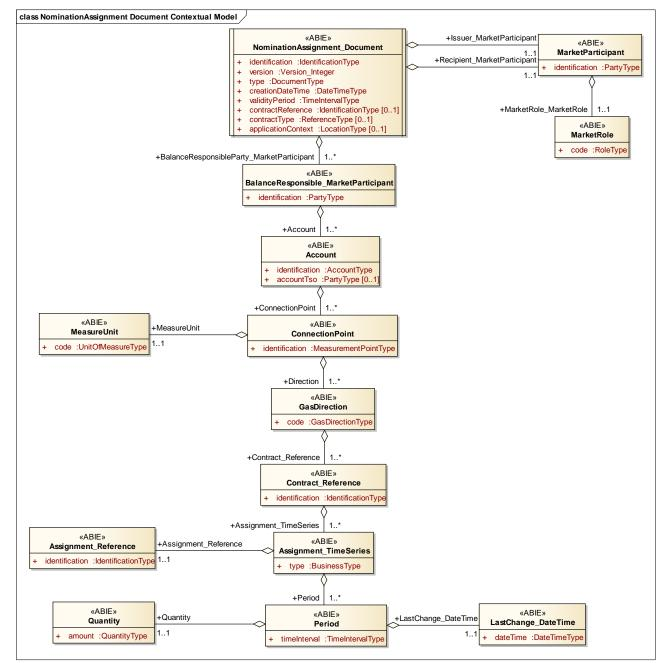
## 324 **3.4.7.1 TIMEINTERVAL**

ACTION	DESCRIPTION
Definition of element	The start and end date and time of the time interval of the period in question.
Description	This information provides the start and end date and time of the period being auctioned.
Size	Refer to section 1.2 of the Edig@s General Guidelines for information on the attribute structure.
Applicability	This information is mandatory.
Dependence requirements	None.

## 325 3.4.7.2QUANTITY.AMOUNT

ACTION	DESCRIPTION
Definition of element	The quantity reported for the connection point within the time interval in question.
Description	This information defines the quantity for the connection point within the time interval period.
	A decimal point value may be used to express values that are inferior to the defined unit of measurement.
	The decimal mark that separates the digits forming the integral part of a number from those forming the fractional part (ISO $6093$ ) shall always be a period (".").
	All quantities are unsigned values.
Size	The maximum length of this information is 17 numeric characters (decimal mark included). All leading zeros are to be suppressed.
	The number of decimal places identifying the fractional part of the quantity depends on local market rules.
Applicability	This information is mandatory.
Dependence requirements	None.

## 326 3.5 CONTEXTUAL MODEL FOR THE NOMINATION ASSIGNMENT DOCUMENT

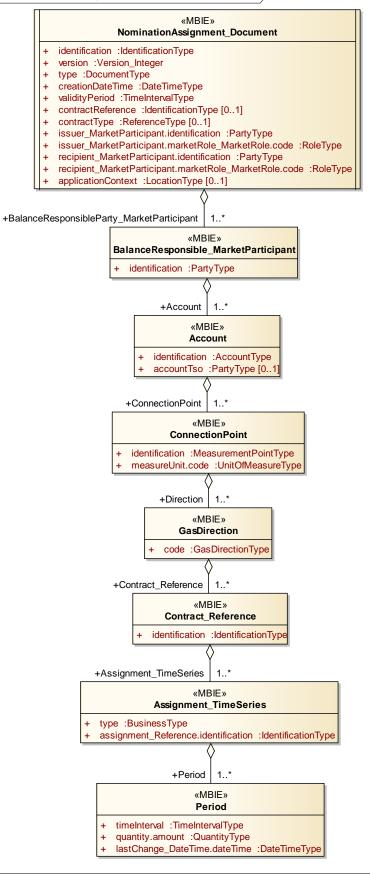


327 328

# FIGURE 11: NOMINATION ASSIGNMENT DOCUMENT CONTEXTUAL MODEL

#### 329 3.5.1 INFORMATION MODEL STRUCTURE

class Nomination Assignment Document Assembly Model



330 331

FIGURE 12: NOMINATION ASSIGNMENT DOCUMENT ASSEMBLY MODEL

## 332 3.5.2 INFORMATION MODEL DESCRIPTION

A Nomination Assignment Document enables the transmission of nomination assignment information.

## 334 3.5.3 RULES GOVERNING THE NOMINATION ASSIGNMENT DOCUMENT CLASS

#### A document is uniquely identified by:

- The Identification of the document
- The issuer Identification
- The identification of the version.

## 339 3.5.3.1 IDENTIFICATION

ACTION	DESCRIPTION
Definition of element	Identification of the document describing the Nomination Assignment Document.
Description	A Nomination Assignment Document must have an identification assigned by the issuer of the document to be sent to a recipient. The issuer must guarantee that this identification is unique over time.
Size	The identification of a Nomination Assignment Document may not exceed 35 alphanumeric characters.
Applicability	This information is mandatory.
Dependence requirements	None

## 340 3.5.3.2VERSION

ACTION	DESCRIPTION
Definition of element	Version of the document being sent.
Description	The document version is used to identify a given version of a Nomination Assignment Document.
	The first version number for a given document identification shall normally be 1.
	The document version number must be incremented for each retransmission of a document that contains changes to the previous version.
	The receiving system shall only accept a document with a version number which is greater than the previous version number of the same document.
Size	A version number may not exceed 3 numeric characters.
Applicability	This information is mandatory.
Dependence requirements	None.

## 341 **3.5.3.3 TYPE**

ACTION	DESCRIPTION
Definition of element	The type of the document being sent.
Description	This identifies the type of the Nomination Assignment Document that is being sent. The following type is permitted: ANH = Nomination assignment document. (Reference Edig@s DocumentType code list).
Size	A type may not exceed 3 alphanumeric characters.
Applicability	This information is mandatory.
Dependence requirements	None.

#### 342 3.5.3.4 CREATIONDATETIME

ACTION	DESCRIPTION
Definition of element	Date and time of the creation of the document.
Description	The date and time that the document was prepared for
	transmission by the application of the Issuer.
Size	Refer to section 1.2 of the Edig@s General Guidelines for
	information on the attribute structure.
Applicability	This information is mandatory.
Dependence requirements	None.

#### 343 3.5.3.5 VALIDITYPERIOD

ACTION	DESCRIPTION
Definition of element	The start and end date and time of the period of validity covered in the document.
Description	This information provides the start and end date and time of the period of validity of the document. This covers the whole period covered in the document
Size	Refer to section 1.2 of the Edig@s General Guidelines for information on the attribute structure.
Applicability	This information is mandatory.
Dependence requirements	None.

#### 344 3.5.3.6CONTRACTREFERENCE

ACTION	DESCRIPTION
Definition of element	The identification of contract reference covering all the nomination assignments.
Description	The contract reference provides the contract identification relevant to the whole document.
Size	The contract reference may not exceed 35 alphanumeric characters.
Applicability	This information is dependent.
Dependence requirements	The information is used depending on local market rules.

## 345 **3.5.3.7 CONTRACTTYPE**

ACTION	DESCRIPTION
Definition of element	Identification of the type of contract covering the document.
Description	The contract type identifies the nature of the contract defined in the document.
	Refer to the Edigas ReferenceType codelist for the list of valid codes.
Size	The maximum length of the contract type is 3 alphanumeric characters.
Applicability	This information is dependent.
Dependence requirements	This information is used depending on local market rules.

346 **3.5.3.8** 

#### .3.8 ISSUER\_MARKETPARTICIPANT.IDENTIFICATION – CODINGSCHEME

ACTION	DESCRIPTION
Definition of element	Identification of the party who has issued the document.
Description	The issuer of the document is identified by a unique coded identification. This code identifies the party that is the "owner" of the information being transmitted in the document. The codification scheme used for the coded identification is indicated by the coding scheme attribute and shall indicate the code "305" for an EIC party code.
Size	The maximum length of an issuer's identification is 16 alphanumeric characters. The maximum length of the coding scheme code is 3 alphanumeric characters.
Applicability	Both the identification and the coding scheme are mandatory.
Dependence requirements	None.

## 347 3.5.3.9 ISSUER\_MARKETPARTICIPANT.MARKETROLE.CODE

ACTION	DESCRIPTION
Definition of element	Identification of the role that the party who has issued the
	document is playing.
Description	The role being played by the issuer of the document for this
	transmission.
	Tthe following roles is permitted:
	ZSO = System Operator.
	(Reference Edig@s RoleType code list).
Size	The maximum length of this information is 3 alphanumeric
	characters.
Applicability	This information is mandatory.
Dependence requirements	None.

#### 3.5.3.10 RECIPIENT\_MARKETPARTICIPANT.IDENTIFICATION - CODINGSCHEME 348

ACTION	DESCRIPTION
Definition of element	Identification of the party who is receiving the document.
Description	The recipient of the document is identified by a unique coded identification. The codification scheme used for the coded identification is indicated by the coding scheme attribute and shall indicate the code "305" for an EIC party code.
Size	The maximum length of a recipient's identification is 16 alphanumeric characters. The maximum length of the coding scheme code is 3 alphanumeric characters.
Applicability	Both the identification and the coding scheme are mandatory.
Dependence requirements	None.

#### 349 3.5.3.11 RECIPIENT\_MARKETPARTICIPANT.MARKETROLE.CODE

ACTION	DESCRIPTION
Definition of element	Identification of the role that the party who receives the
	document is playing.
Description	The role being played by the recipient of the document for this
	transmission.
	The following roles are permitted:
	ZUA = Market Information Aggregator.
	(Reference Edig@s RoleType code list).
Size	The maximum length of this information is 3 alphanumeric
	characters.
Applicability	This information is mandatory.
Dependence requirements	None.

#### 350 3.5.3.12 APPLICATION CONTEXT – CODING SCHEME

ACTION	DESCRIPTION
Definition of element	The identification of a particular context that is significant to the recipient.
Description	The application context is used to identify a particular context (location, application, etc.) that is relevant to the recipient of the document.
	The codification scheme used for the coded identification is indicated by the coding scheme attribute and should indicate the code "305" if it is an EIC location code.
Size	The maximum length of an application context's identification is 16 alphanumeric characters.
	The maximum length of the coding scheme code is 3 alphanumeric characters.
Applicability	This information is dependent.
Dependence requirements	The information is only provided when there is bi laterial agreement between the parties.

## 351 **3.5.4 RULES GOVERNING THE BALANCERESPONSIBLE\_MARKETPARTICIPANT CLASS**

There shall be one to many Balance Responsible parties defined within a Nomination Assignment Document. Each Balance Responsible Party is responsible for the management of a number of Shipper accounts that are being reported.

## 355 3.5.4.1 IDENTIFICATION – CODINGSCHEME

ACTION	DESCRIPTION
Definition of element	Identification of the Balance Responsible Party who is
	responsible for the management of Shipper accounts.
Description	The Balance Responsible Party is identified by a unique coded identification.
	The codification scheme used for the coded identification is
	indicated by the coding scheme attribute and shall indicate the
	code "305" for an EIC party code.
Size	The maximum length of an Balance Responsible Party's
	identification is 16 alphanumeric characters.
	The maximum length of the coding scheme code is 3
	alphanumeric characters.
Applicability	Both the identification and the coding scheme are mandatory.
Dependence requirements	None.

## 356 3.5.5 RULES GOVERNING THE ACCOUNT CLASS

- There may be one to many accounts managed by a Balance Responsible Party.
- 358 3.5.5.1 IDENTIFICATION- CODINGSCHEME

ACTION	DESCRIPTION
Definition of element	The identification of a Shipper account that is defined by a transmitting System Operator.
Description	The identification of a Shipper account that is defined by a transmitting System Operator.
	The codification scheme used for the coded identification is indicated by the coding scheme attribute and shall indicate the code "ZSO" for a System Operator code.
Size	The maximum length of the identification is 35 alphanumeric characters.
	The maximum length of the coding scheme is 3 alphanumeric characters.
Applicability	Both the identification and the coding scheme are mandatory.
Dependence requirements	None.

## 359 **3.5.5.2 ACCOUNTTSO – CODINGSCHEME**

ACTION	DESCRIPTION
Definition of element	Identification of the Transmission System Operator that assigned the account identification.
Description	The Transmission System Operator that assigned an account identification is identified by a unique coded identification.
	The codification scheme used for the coded identification is indicated by the coding scheme attribute and shall indicate the code "305" for an EIC party code.
Size	The maximum length of a System Operator's identification is 16 alphanumeric characters.
	The maximum length of the coding scheme code is 3 alphanumeric characters.
Applicability	Both the identification and the coding scheme are dependent.
Dependence requirements	This identification is only used when it is necessary to ensure complete unambiguity of an account identification.

## 360 **3.5.6 RULES GOVERNING THE CONNECTIONPOINT CLASS**

- 361 There may be one to many connection points for a Shipper account..
- 362 **3.5.6.1 IDENTIFICATION CODINGSCHEME**

ACTION	DESCRIPTION
Definition of element	The identification of a connection point.
Description	The identification of a connection point within a System Operator's system.
	The codification scheme used for the coded identification is indicated by the coding scheme attribute and shall indicate the code "305" for an EIC measurement point code or the code "ZSO" for a System Operator measurement point code.
Size	The maximum length of the connection point identification is 35 alphanumeric characters.
	The maximum length of the coding scheme is 3 alphanumeric characters.
Applicability	Both the connection point identification and the coding scheme are mandatory.
Dependence requirements	None.

#### 363 3.5.6.2MEASUREUNIT.CODE

ACTION	DESCRIPTION
Definition of element	The unit of measure which is applied to all the quantities in the document.
Description	The unit of measurement used for all the quantities expressed within a time series.
	The following are the codes recommended for use:
	KW1 = Kilowatt-hour per hour (kWh/h)
	KW2 = Kilowatt-hour per day (kWh/d)
	KWH = Kilowatt hour (KWh)
	GWH= Gigawatt hour (GWh)
	(Reference Edig@s UnitOfMeasure code list)
Size	The maximum length of this information is 3 alphanumeric characters.
Applicability	This information is mandatory.
Dependence requirements	None.

## 364 3.5.7 RULES GOVERNING THE GAS DIRECTION CLASS

- 365 There must be one to many gas direction classes for a connection point.
- 366 **3.5.7.1 CODE**

ACTION	DESCRIPTION
Definition of element	Identifies how the energy flow has to be seen from the perspective of the System Operator's area.
Description	This identifies the direction of the energy flow.
	Permitted codes are:
	Z02 = Input
	Z03 = Output
	(Reference Edig@s GasDirectionType code list)
Size	The maximum length of this information is 3 alphanumeric characters.
Applicability	This information is mandatory.
Dependence requirements	None.

#### 367 3.5.8 RULES GOVERNING THE CONTRACT REFERENCE CLASS

- 368 There shall be one to many contract references for a connection point.
- 369 **3.5.8.1 IDENTIFICATION**

ACTION	DESCRIPTION
Definition of element	The identification of contract reference of the nomination assignment for a Shipper account.
Description	The contract reference provides the contract identification relevant to a given Shipper account nomination assignment.
Size	The contract reference may not exceed 35 alphanumeric characters.
Applicability	This information is mandatory.
Dependence requirements	None.

## 370 3.5.9 RULES GOVERNING THE AASSIGNMENT\_TIMESERIES CLASS

- 371 There shall be one to many assignments for a contract reference.
- 372 **3.5.9.1 TYPE**

ACTION	DESCRIPTION
Definition of element	The identification of the type of product.
Description	The type of product that is being auctioned.
	The following codes are permitted:
	ZEO = Inclusion
	ZEP = Exclusion.
	(Reference Edig@s BusinessType code list)
Size	The maximum length of this information is 3 alphanumeric characters.
Applicability	This information is mandatory.
Dependence requirements	None.

## 373 3.5.9.2 ASSIGNMENT\_REFERENCE.IDENTIFICATION

ACTION	DESCRIPTION
Definition of element	The identification of a specific nomination assignment.
Description	The assignment reference provides the identification of a specific nomination assignment.
Size	The assignment reference may not exceed 3 alphanumeric characters.
Applicability	This information is mandatory.
Dependence requirements	None.

#### 374 3.5.10 RULES GOVERNING THE PERIOD CLASS

There may be one to many periods for a given assignment.

## 376 **3.5.10.1 TIMEINTERVAL**

ACTION	DESCRIPTION
Definition of element	The start and end date and time of the time interval of the period in question.
Description	This information provides the start and end date and time of the period being auctioned.
Size	Refer to section 1.2 of the Edig@s General Guidelines for information on the attribute structure.
Applicability	This information is mandatory.
Dependence requirements	None.

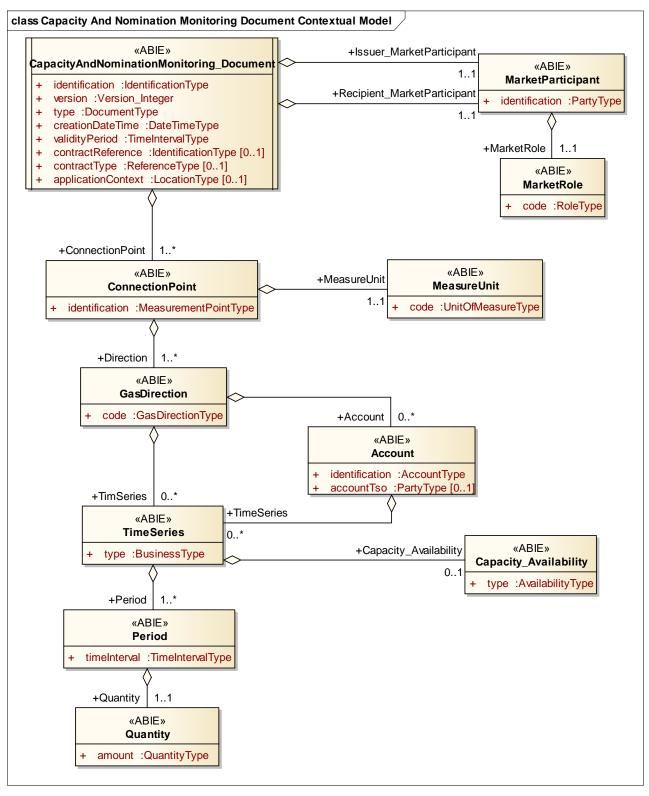
## 377 3.5.10.2 QUANTITY.AMOUNT

ACTION	DESCRIPTION
Definition of element	The quantity assigned.
Description	This information defines the quantity that has been assigned within the time interval period.
	A decimal point value may be used to express values that are inferior to the defined unit of measurement.
	The decimal mark that separates the digits forming the integral part of a number from those forming the fractional part (ISO 6093) shall always be a period (".").
	All quantities are unsigned values.
Size	The maximum length of this information is 17 numeric characters (decimal mark included). All leading zeros are to be suppressed.
	The number of decimal places identifying the fractional part of the quantity depends on local market rules.
Applicability	This information is mandatory.
Dependence requirements	None.

## 378 3.5.10.3 LASTCHANGE\_DATETIME.DATETIME

ACTION	DESCRIPTION
Definition of element	Date and time that the period information has changed.
Description	The date and time that the period information has changed.
Size	Refer to section 1.2 of the Edig@s General Guidelines for information on the attribute structure.
Applicability	This information is mandatory.
Dependence requirements	None.

## 379 3.6 CONTEXTUAL MODEL FOR THE CAPACITY AND NOMINATION MONITORING 380 DOCUMENT

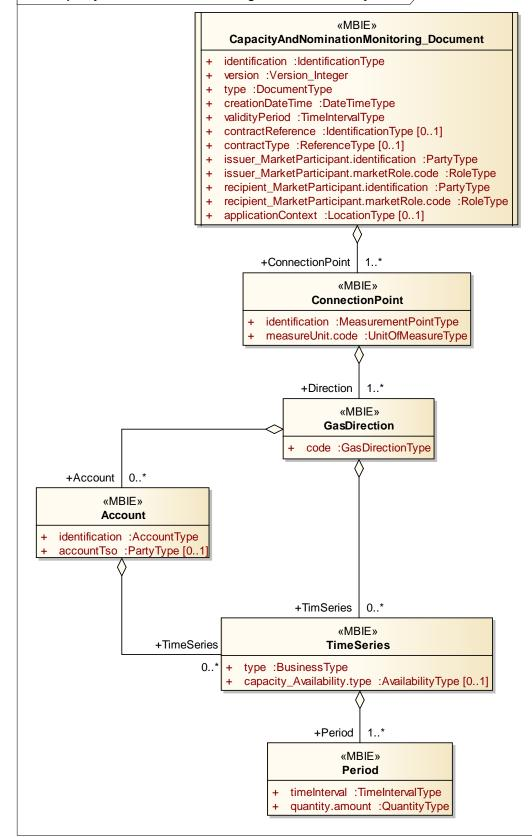


381

FIGURE 13: CAPACITY AND NOMINATION MONITORING DOCUMENT CONTEXTUAL
 MODEL

#### 384 3.6.1 INFORMATION MODEL STRUCTURE

class Capacity And Nomination Monitoring Document Assembly Model



385

FIGURE 14: CAPACITY AND NOMINATION MONITORING DOCUMENT ASSEMBLY
 MODEL

#### 388 3.6.2 INFORMATION MODEL DESCRIPTION

- 389 A Capacity And Nomination Monitoring Document is used in three different contexts to provide the 390 following information:
- 391 1. Capacity allocations;
- 392 2. Nomination and allocation information;
- 393 3. Physical flow information.

#### 394 3.6.3 RULES GOVERNING THE CAPACITY AND NOMINATION MONITORING DOCUMENT CLASS

- 395 A document is uniquely identified by:
- The identification of the document
- 397 The issuer identification
- The identification of the version.

## 399 3.6.3.1 IDENTIFICATION

DESCRIPTION
Identification of the document describing the Capacity and Nomination Monitoring Document.
A Capacity and Nomination Monitoring Document must have an identification assigned by the issuer of the document to be sent to a recipient. The issuer must guarantee that this identification is unique over time.
The identification of a Capacity and Nomination Monitoring Document may not exceed 35 alphanumeric characters.
This information is mandatory.
None

#### 400 3.6.3.2VERSION

ACTION	DESCRIPTION
Definition of element	Version of the document being sent.
Description	The document version is used to identify a given version of a Capacity and Nomination Monitoring Document.
	The first version number for a given document identification shall normally be 1.
	The document version number must be incremented for each retransmission of a document that contains changes to the previous version.
	The receiving system shall only accept a document with a version number which is greater than the previous version number of the same document.
Size	A version number may not exceed 3 numeric characters.
Applicability	This information is mandatory.
Dependence requirements	None.

## 401 **3.6.3.3 TYPE**

ACTION	DESCRIPTION
Definition of element	The type of the document being sent.
Description	This identifies the type of the Capacity and Nomination Monitoring Document that is being sent. The following type is permitted: ANI = Capacity allocation information ANJ = Nomination and allocation information ANK = physical flow information. (Reference Edig@s DocumentType code list).
Size	A type may not exceed 3 alphanumeric characters.
Applicability	This information is mandatory.
Dependence requirements	None.

## 402 3.6.3.4 CREATIONDATETIME

ACTION	DESCRIPTION
Definition of element	Date and time of the creation of the document.
Description	The date and time that the document was prepared for transmission by the application of the issuer.
Size	Refer to section 1.2 of the Edig@s General Guidelines for information on the attribute structure.
Applicability	This information is mandatory.
Dependence requirements	None.

#### 403 **3.6.3.5 VALIDITYPERIOD**

ACTION	DESCRIPTION
Definition of element	The start and end date and time of the period of validity covered in the document.
Description	This information provides the start and end date and time of the period of validity of the document. This covers the whole period covered in the document
Size	Refer to section 1.2 of the Edig@s General Guidelines for information on the attribute structure.
Applicability	This information is mandatory.
Dependence requirements	None.

## 404 3.6.3.6 CONTRACTREFERENCE

ACTION	DESCRIPTION
Definition of element	The identification of contract reference covering the whole document.
Description	The contract reference provides the contract identification relevant to the whole document.
Size	The contract reference may not exceed 35 alphanumeric characters.
Applicability	This information is dependent.
Dependence requirements	The information is used depending on local market rules.

## 405 **3.6.3.7 CONTRACTTYPE**

ACTION	DESCRIPTION
Definition of element	Identification of the type of contract covering the document.
Description	The contract type identifies the nature of the contract defined in the document.
	Refer to the Edigas ReferenceType codelist for the list of valid codes.
Size	The maximum length of the contract type is 3 alphanumeric characters.
Applicability	This information is dependent.
Dependence requirements	This information is used depending on local market rules.

406 **3.6.3.8** 

#### 3.8 ISSUER\_MARKETPARTICIPANT.IDENTIFICATION – CODINGSCHEME

ACTION	DESCRIPTION
Definition of element	Identification of the party who has issued the document.
Description	The issuer of the document is identified by a unique coded identification. This code identifies the party that is the "owner" of the information being transmitted in the document. The codification scheme used for the coded identification is indicated by the coding scheme attribute and shall indicate the code "305" for an EIC party code.
Size	The maximum length of an issuer's identification is 16 alphanumeric characters. The maximum length of the coding scheme code is 3 alphanumeric characters.
Applicability	Both the identification and the coding scheme are mandatory.
Dependence requirements	None.

#### 407 3.6.3.9 ISSUER\_MARKETPARTICIPANT.MARKETROLE.CODE

ACTION	DESCRIPTION
Definition of element	Identification of the role that the party who has issued the
	document is playing.
Description	The role being played by the issuer of the document for this
	transmission.
	Tthe following roles is permitted:
	ZSO = System Operator.
	(Reference Edig@s RoleType code list).
Size	The maximum length of this information is 3 alphanumeric
	characters.
Applicability	This information is mandatory.
Dependence requirements	None.

#### 408 3.6.3.10 RECIPIENT\_MARKETPARTICIPANT.IDENTIFICATION – CODINGSCHEME

ACTION	DESCRIPTION
Definition of element	Identification of the party who is receiving the document.
Description	The recipient of the document is identified by a unique coded identification. The codification scheme used for the coded identification is indicated by the coding scheme attribute and shall indicate the code "305" for an EIC party code.
Size	The maximum length of a recipient's identification is 16 alphanumeric characters. The maximum length of the coding scheme code is 3 alphanumeric characters.
Applicability	Both the identification and the coding scheme are mandatory.
Dependence requirements	None.

#### 409 3.6.3.11 RECIPIENT\_MARKETPARTICIPANT.MARKETROLE.CODE

ACTION	DESCRIPTION
Definition of element	Identification of the role that the party who receives the document is playing.
Description	The role being played by the recipient of the document for this transmission. The following roles are permitted: ZUA = Market Information Aggregator. (Reference Edig@s RoleType code list).
Size	The maximum length of this information is 3 alphanumeric characters.
Applicability	This information is mandatory.
Dependence requirements	None.

#### 410 3.6.3.12 APPLICATION CONTEXT – CODING SCHEME

ACTION	DESCRIPTION
Definition of element	The identification of a particular context that is significant to the recipient.
Description	The application context is used to identify a particular context (location, application, etc.) that is relevant to the recipient of the document.
	The codification scheme used for the coded identification is indicated by the coding scheme attribute and should indicate the code "305" if it is an EIC location code.
Size	The maximum length of an application context's identification is 16 alphanumeric characters.
	The maximum length of the coding scheme code is 3 alphanumeric characters.
Applicability	This information is dependent.
Dependence requirements	The information is only provided when there is bi laterial agreement between the parties.

### 411 **3.6.4 RULES GOVERNING THE CONNECTION POINT CLASS**

- 412 There shall be one to many connection point for Capacity and Nomination Monitoring Document.
- 413 **3.6.4.1 IDENTIFICATION CODINGSCHEME**

ACTION	DESCRIPTION
Definition of element	The identification of a connection point.
Description	The identification of a connection point within a System Operator's system being reported.
	The codification scheme used for the coded identification is indicated by the coding scheme attribute and shall indicate the code "305" for an EIC measurement point code or the code "ZSO" for a System Operator measurement point code.
Size	The maximum length of the connection point identification is 35 alphanumeric characters.
	The maximum length of the coding scheme is 3 alphanumeric characters.
Applicability	Both the connection point identification and the coding scheme are mandatory.
Dependence requirements	None.

#### 3.6.4.2MEASUREUNIT.CODE 414

ACTION	DESCRIPTION
Definition of element	The unit of measure which is applied to all the quantities in the document.
Description	The unit of measurement used for all the quantities expressed within a time series.
	The following are the codes recommended for use:
	KW1 = Kilowatt-hour per hour (kWh/h)
	KW2 = Kilowatt-hour per day (kWh/d).
	(Reference Edig@s UnitOfMeasure code list)
Size	The maximum length of this information is 3 alphanumeric characters.
Applicability	This information is mandatory.
Dependence requirements	None.

#### 3.6.5 RULES GOVERNING THE GAS DIRECTION CLASS 415

There must be one to many gas direction classes for a connection point. In the case of physical flow information (ANK) Shipper account information shall not be provided. 416

417

#### 3.6.5.1 CODE 418

ACTION	DESCRIPTION
Definition of element	Identifies how the energy flow has to be seen from the perspective of the System Operator's area.
Description	This identifies the direction of the energy flow.
	Permitted codes are:
	Z02 = Input
	Z03 = Output
	(Reference Edig@s GasDirectionType code list)
Size	The maximum length of this information is 3 alphanumeric characters.
Applicability	This information is mandatory.
Dependence requirements	None.

#### 419 3.6.6 RULES GOVERNING THE ACCOUNT CLASS

This class shall only be used in the case of the provision of capacity allocation information as well as nomination and allocation information. It shall not be used in the case of physical flow information.

#### 422 **3.6.6.1 IDENTIFICATION- CODINGSCHEME**

ACTION	DESCRIPTION
Definition of element	The identification of a Shipper account that is defined by a transmitting System Operator.
Description	The identification of a Shipper account that is defined by a transmitting System Operator.
	The codification scheme used for the coded identification is indicated by the coding scheme attribute and shall indicate the code "ZSO" for a System Operator code.
Size	The maximum length of the identification is 35 alphanumeric characters.
	The maximum length of the coding scheme is 3 alphanumeric characters.
Applicability	Both the identification and the coding scheme are mandatory.
Dependence requirements	None.

#### 423 3.6.6.2 ACCOUNTTSO – CODINGSCHEME

ACTION	DESCRIPTION
Definition of element	Identification of the Transmission System Operator that assigned the account identification.
Description	The Transmission System Operator that assigned an account identification is identified by a unique coded identification.
	The codification scheme used for the coded identification is indicated by the coding scheme attribute and shall indicate the code "305" for an EIC party code.
Size	The maximum length of a System Operator's identification is 16 alphanumeric characters.
	The maximum length of the coding scheme code is 3 alphanumeric characters.
Applicability	Both the identification and the coding scheme are dependent.
Dependence requirements	This identification is only used when it is necessary to ensure complete unambiguity of an account identification.

## 424 **3.6.7 RULES GOVERNING THE TIMESERIES CLASS**

425 There shall be one to many time series for a Shipper account or gas direction. However both 426 dependencies are mutually exclusive.

427 **3.6.7.1 TYPE** 

ACTION	DESCRIPTION
Definition of element	The identification of the type of product.
Description	The type of product that is being auctioned.
	The following codes are permitted:
	ZEY = Initial nomination
	ZEZ = Provisional allocation
	ZFA = Physical flow
	ZFC = Last (re) nomination.
	(Reference Edig@s BusinessType code list)
Size	The maximum length of this information is 3 alphanumeric characters.
Applicability	This information is dependent.
Dependence requirements	The type information is mutually exclusive with the capacity availability type and is only permitted with nomination and allocation information (ANJ) or physical flow information (ANK).

## 428 **3.6.7.2CAPACITY\_AVAILABILITY.TYPE**

ACTION	DESCRIPTION
Definition of element	Identification of the type of capacity.
Description	The type of capacity that is being reported.
	The following types are permitted:
	Z05 = Interruptible (booked)
	Z06 = Firm (booked)
	Z07 = Conditional
	ZEQ = Freely allocable capacity (FZK)
	ZER = Capacity with capacity allocation restrictions and capacity usage restrictions (bFZK)
	ZES = Restricted-allocable capacity (BZK)
	ZET = Dynamically allocable capacity (DZK)
	ZEU = Temperature related and restricted capacity (TAK)
	ZEW = published technical capacity
	ZEX = Servitude gas.
	(Reference Edig@s AvailabilityType code list)
	Other types of availability are possible depending on local market rules.
Size	The maximum length of the type is 3 alphanumeric characters.
Applicability	This information is dependent.
Dependence requirements	The capacity availability information is mutually exclusive with the type information and is only permitted with capacity allocation information (ANI).

#### 429 3.6.8 RULES GOVERNING THE PERIOD CLASS

- 430 There may be one to many periods for a given time series.
- 431 **3.6.8.1 TIMEINTERVAL**

ACTION	DESCRIPTION
Definition of element	The start and end date and time of the time interval of the period in question.
Description	This information provides the start and end date and time of the period being auctioned.
Size	Refer to section 1.2 of the Edig@s General Guidelines for information on the attribute structure.
Applicability	This information is mandatory.
Dependence requirements	None.

# 432 **3.6.8.2QUANTITY.AMOUNT**

ACTION	DESCRIPTION
Definition of element	The quantity assigned.
Description	This information defines the quantity that has been assigned within the time interval period.
	A decimal point value may be used to express values that are inferior to the defined unit of measurement.
	The decimal mark that separates the digits forming the integral part of a number from those forming the fractional part (ISO $6093$ ) shall always be a period (".").
	All quantities are unsigned values.
Size	The maximum length of this information is 17 numeric characters (decimal mark included). All leading zeros are to be suppressed.
	The number of decimal places identifying the fractional part of the quantity depends on local market rules.
Applicability	This information is mandatory.
Dependence requirements	None.

433

# 434 **4 DOCUMENT CHANGE LOG**

Package	Version	Date	Description
5.0	1	2012-07-04	release for approval
5.1	2	2013-12-19	Modified to ensure the alignment of all names in the models. Addition of an Account TSO to identify the TSO responsible for the creation of the account identification. Introduction of market monitoring process
5.1	3	2017-06-06	Correction of the contract market monitoring document to bring it into line with the REMIT structure.

435